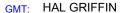


MONTHLY MEMBERSHIP PROGRESS REPORT

District 26 M2

Results as of: 2/28/2015

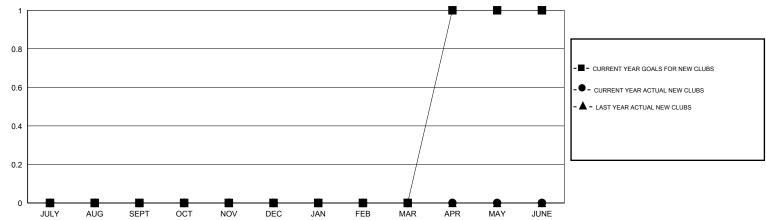


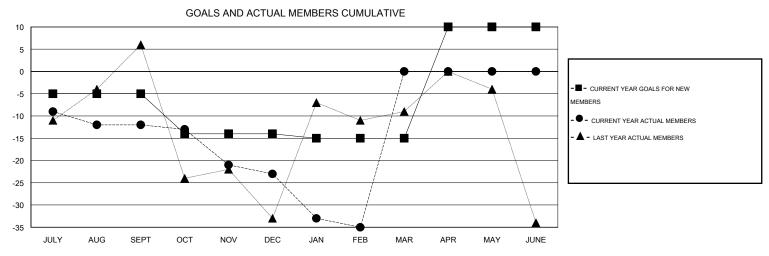
LOCATION MISSOURI

GMT CA 1

		Clubs			Members RESULTS FOR 2014-2015					
	RESUL	TS FOR 2014-2015	i							
QUARTER	NEW CLUB GOAL	NEW CLUBS	DROPPED CLUBS	NET GAIN/LOSS	QUARTER	NEW MEMBER GOAL	CHARTER AND NEW MEMBERS ADDED	DROPPED MEMBERS	NET GAIN/LOSS	
JULY/AUG/SEPT	0	0	1	-1	JULY/AUG/SEPT	-5	22	34	-12	
OCT/NOV/DEC	0	0	1	-1	OCT/NOV/DEC	-9	47	58	-11	
JAN/FEB/MAR	0	0	0	0	JAN/FEB/MAR	-1	16	28	-12	
APR/MAY/JUNE	1	0	0	0	APR/MAY/JUNE	25	0	0	0	

GOALS AND ACTUAL NEW CLUBS CUMULATIVE





DROPPED CLUBS: 2		27 CLUBS OF 46 ADDED 1 OR MORE NEW MEMBERS	GENDER DISTRIBUTION MALE 1,109 (73.54%)		
DROPPED MEMBERS			FEMALE	399 (26.46%)	
DECEASED	14	CLICK HERE FOR HEALTH			290
CLUB CANCELLED 0		ASSESSMENT DATA	FAMILY UNIT MEMBERS		
OTHER	106		HEAD OF HOUSEHOLD		
TOTAL	120		NON-HEAD OF HOUSEHOLD		